### LI10600T070IA7098

7.0 inch, 1024\*600 pixels resolution, RGB interface, IPS-TFT-LCD



Disclaimer: The product design is subject to alternation and improvement without prior notice.

DWIN Technology 1 www.dwin-global.com

# **Table of Contents**

1 General Feature	3
2 Mechanical Drawing	4
3 Input/Output Terminals	5
4 Electrical Characteristics	6
5 Timing Characteristics	7
6 Optical Characteristics	
7 Environmental Reliability Test	14
B Packing Capacity & Dimension	15
9 Appearance Inspection	16
10 Precautions for Use of LCD Modules	19
11 LCD Introduction	20


### **1 General Feature**

	Feature	Description	Unit
	Size	7.0	inch
	Resolution	1024(H)*600(V)	pixels
Display Spec.	Pixel Configuration	RGB island	
	Pixel Pitch	0.0642(H)*0.1790(V)	mm
	Viewing Direction	ALL	- 10 h
	Outside Dimension	164.9(W)*100.0(H)*2.8(D)	mm
	Active Area	154.21(W)*85.92(H)	mm
Mechanical	Luminance	700	cd/m²
Characteristics	LED Numbers	30 LEDS	-
	Pin Order	From left to right 50PIN_0.5mm	-
	Weight	-	g
	Interface	RGB_24bit	-
Electrical	Color Depth	16.7M	colors
Characteristics	Driver Condition	3.3(Type)	V
	Driver IC	HX8696-A01APD300/ HX8282-A11DPD300	-
Temperature	Operating Temp.	-20~70	$^{\circ}$
Range	Storage Temp.	-30~80	$^{\circ}$

Note: Requirements on Environmental Protection: RoHS. You can use dynamic screen saver wallpapers to avoid afterimages caused by fixed paper display for a long time.

DWIN Technology 3 www.dwin-global.com

## 2 Mechanical Drawing



# 3 Input/Output Terminals

Pin NO.	Symbol	Function	Remark
1	VLED+	Power for LED backlight (Anode)	
2	VLED+	Power for LED backlight (Anode)	
3	VLED-	Power for LED backlight (Cathode)	X
4	VLED-	Power for LED backlight (Cathode)	
5	GND	Power ground	
6	VCOM	Common voltage	
7	DVDD	Power for Digital Circuit	, ,
8	MODE	DE/SYNC mode select	
9	DE	Data Input Enable	
10	VS	Vertical Sync Input	
11	HS	Horizontal Sync Input	
12-19	B7-B0	Blue data	
20-27	G7-G0	Green data	
28-35	R7-R0	Red data	
36	GND	Power Ground	
37	DCLK	Sample clock	
38	GND	Power Ground	
39	L/R	Left / right selection	
40	U/D	Up/down selection	
41	VGH	Gate ON Voltage	
42	VGL	Gate Off Voltage	
43	AVDD	Power for Analog Circuit	
44	RESET	Global reset pin.	
45	NC	No connection	
46	VCOM	Common Voltage	
47	DITHB	Dithering function	
48	GND	Power Ground	
49	NC	No connection	
50	NC	No connection	

### **4 Electrical Characteristics**

### 4.1 Driving TFT LCD Panel

111 Billing 11 1 20B 1 all						
Item	Symbol	Min.	Тур.	Max.	Unit	Remark
Digital Voltage	DVDD	3.0	3.3	3.6	V	
Analog Voltage	AVDD	10.2	10.4	10.6	V	X
Gate Driver High Voltage	VGH	15	17.0	19	V	V6),
Gate Driver Low Voltage	VGL	-9.0	-7.0	-5.0	V	
Input Signal Voltage	VCOM	4.35	5.35	6.35	V	
Input logic High Voltage	VIH	0.7DVDD	-	DVDD	V	
Input logic High Voltage	VIL	0	-	0.3DVDD	V	

### 4.2 LED Backlight Specification

Item	Symbol	Min.	Тур.	Max.	Unit	Remark
Forward Current	lF	-		25	mA	Each LCD
Reverse Voltage	V <sub>R</sub>			1.2	V	Each LCD
Voltage for LED Backlight	VL	8.4	9.3	10.2	V	Note 1
Current for LED Backlight	IL (	150	200	250	mA	
Luminance	Lv	600	700	-	cd/m2	
Power Consumption	PLED	-	1.674w	-	mW	
Uniformity(with L/G)	Avg	75	80	-	%	
LED Life-Time	Hr	-	20000	-	Hour	Note 2

Note: 30 LEDs (3 LEDs Serial, 10 ways Parallel)

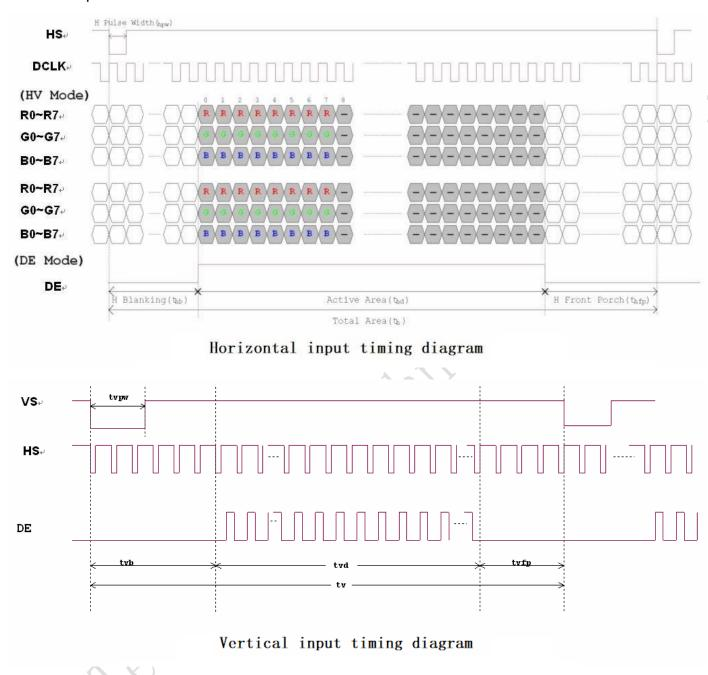
Note 1: The LED Supply Voltage is defined by the number of LED at Ta=25  $^{\circ}$ C and IL =140mA.

Note 2: The "LED life time" is defined as the module brightness decrease to 50% original brightness at Ta=25% and IL =140mA. The LED lifetime could be decreased if operating IL is larger than 140mA.

DWIN Technology 6 www.dwin-global.com

# **5 Timing Characteristics**

# 5.1 Data Input Format



5.2 Timing

lánun	Symbol		Values		Unit	Remark
Item	Symbol	Min.	Тур.	Max.	Unit	Remark
Horizontal display area	thd		1024	-	DCLK	
DCLK frequency	fclk	40.8	51.2	67.2	MHz	
One horizontal line	th	1114	1344	1400	DCLK	(
HS pulse width	thpw	1	-	40	DCLK	100)
HS blanking	thb	46	46	46	DCLK	
HS front porch	thfp	10	35	200	DCLK	

l4a wa	Symphol .		Values	Unit	Damark	
Item	Symbol	Min.	Min. Typ.		Oill	Remark
Vertical display area	tvd	-	600	5	TH	
VS period time	tv	624	635	750	TH	
VS pulse width	tvpw	1	<u> </u>	20	TH	
VS blanking	tvb	23	23	23	TH	
VS front porch	tvfp	1	12	127	TH	

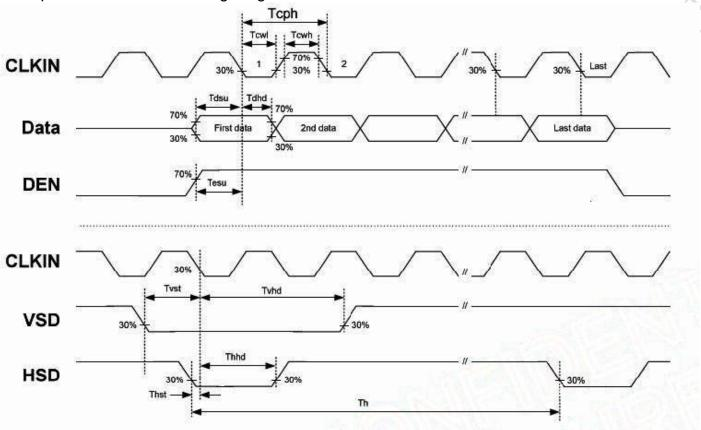
# 5.3 AC Electrical Characteristics

Item	Symbol	Min.	Тур.	Max.	Unit	Remark
HS setup time	Thst	8.0	-	-	nS	
HS hold time	Thhd	8.0	-	-	nS	
VS setup time	Tvst	8.0	-	1	nS	
VS hold time	Tvhd	8.0	-	-	nS	
Data setup time	Tdsu	8.0	-	-	nS	
Data hole time	Tdhd	8.0	-	1	nS	
DE setup time	Tesu	8.0	-	-	nS	
DE hole time	Tehd	8.0	-	-	nS	
DVDD power on slew rate	TPOR	-	-	20	mS	From 0 to 90% DVDD



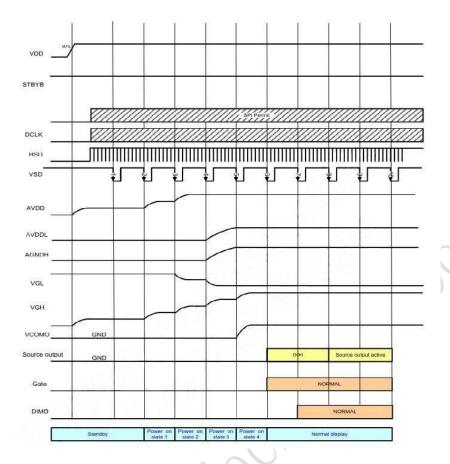
RESET pulse width	TRst	1	-	1	mS	
DCLK cycle time	Tcoh	20	-	-	nS	
DCLK pulse duty	Tcwh	40	50	60	%	

# 5.4 Input Clock and Data Timing Diagram

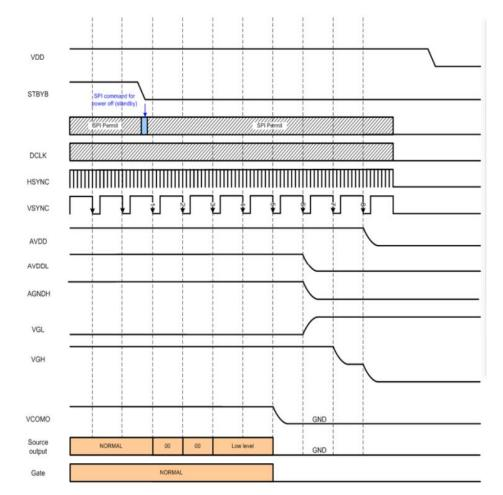


### 5.5 Power Function Description

### Power on



### Power off



# **6 Optical Characteristics**

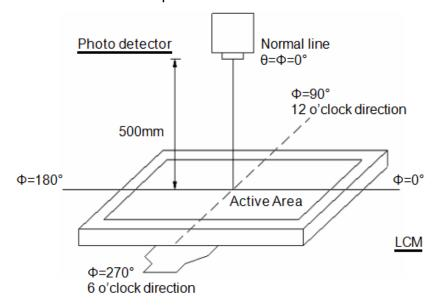
Item	Symbol	Condition	Min.	Тур.	Max.	Unit	Remark
	Тор		-	80	-		
Viewing Angle	Bottom	CD > 10	-	80	1	Dog	Note 2
Viewing Angle	Viewing Angle Left	CR≧10	-	80	-	Deg.	Note 2
	Right		-	80	-		
Contrast Ratio	CR		800	1000	-		
Doonanas Timo	T <sub>ON</sub>		-	10	20	ms	Note 4
Response Time T <sub>OFF</sub> θ	θ=Φ=0°	-	15	30	ms	Note 4	
Color Chromoticit	Wx		0.26	0.31	0.36		Note F
Color Chromaticity	Wy		0.28	0.33	0.38		Note 5

### Test conditions:

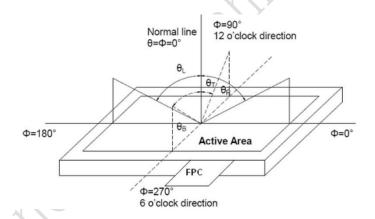
IF= 200 mA, and the ambient temperature is  $25\,^{\circ}$ C.

Note 1: Definition of optical measurement system.

The optical characteristics should be measured in dark room. After 5 minutes operation, the optical properties are measured at the center point of LCD.



Note 2: Definition of viewing angle range and measurement system. The viewing angle is measured at the center point of the LCD by BM-7A.



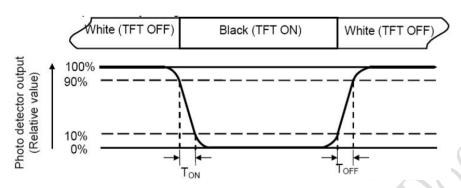
Note 3: When the radiation of the light source is exactly the same in the visible region and the absolute blackbody, the temperature of the blackbody is called the color temperature of the light source. Color temperature is an index to measure the degree of light source color (cold color, warm color).

Warm color < 3300K, intermediate color 3300 ~ 5000K, cold color > 5000K.

DWIN Technology 12 www.dwin-global.com

Note 4: Definition of response time.

The response time is defined as the LCD optical switching time interval between "White" state and "Black" state. Time ON (TON) is the time between photo detector output intensity changed from 90% to 10%. And time off (TOFF) is the time between photo detector output intensity changed from 10% to 90%.



Note 5: Definition of color chromaticity (CIE1931). Color coordinates measured at center point of LCD.

Note 6 : Definition of luminance. Measure the luminance of white state at center point.

# 7 Environmental Reliability Test

NO	Test Item	Condition	Remarks
1	High Temperature Operation	Ta=+70℃,240hours	Note 1, Note 4
2	Low Temperature Operation	Ta=-20℃,240hours	Note 1, Note 4
3	High Temperature Storage	Ta=+80℃,240hours	Note 1, Note 4
4	Low Temperature Storage	Ta=-30℃,240hours	Note 1, Note 4
5	Storage at High Temperature and Humidity	Ta=+60℃,90% RH max,240hours	Note 4
6	Thermal Shock (non-operation)	-30°C 30 min~+85°C 30 min, for a total 100cycles, Start with cold temperature and end with high temperature.	Note 4
7	ESD(non-operation)	± 2KV, Human Body Mode, 100pF/1500 Ω	
8	Vibration Test	Frequency range:10~55Hz Stroke:1.5mm Sweep:10Hz~55Hz~10Hz 2 hours for each direction of X.Y.Z. (6 hours for total)	
9	Mechanical Shock (non-operation)	Half Sine Wave 60G 6ms, ±X, ±Y, ±Z  3times for each direction	
10	Package Drop Test	Height:60cm,1corner,3 edges,6 surfaces	
11	Package Vibration Test	Random Vibration: 0.015G*G/Hz from5-200HZ, -6dB/Octave from 200-500HZ 2 hours for each direction of X. Y. Z. (6 hours for total)	

Note 1: Ta is the ambient temperature of samples.

Note 2: Ts is the temperature of panel's surface.

Note 3: In the standard condition, there shall be no practical problem that may affect the display function. After the reliability test, the product only guarantees operation, but don't guarantee all of the cosmetic specification.

Note 4: Before cosmetic and function test, the product must have enough recovery time, at least 2 hours at room temperature.

DWIN Technology 14 www.dwin-global.com

# 8 Packing Capacity & Dimension

Dimension							
Dimension(mm)	164.9(W)*100.0(H)*2.8(D)						
Net Weight	-						
Packing Capacity							
Size	LCD Size and Resolution	Layer	Quantity(Pcs)				
250mm(L)x200mm(W)x80mm(H)	7.0 inch 1024*600	1	1				
600mm(L)x450mm(W)x300mm(H)	7.0 inch 1024*600	1	80				

### Packing instruction:

The LCD is placed in the grid, covered with a PE static bag and compactly assembled, the upper and the lower layers of the grid are protected by buffer spaces.

The LCD covered with a PE static bag and compactly assembled





placed in the grid





The upper and the lower layers of the grid are protected by buffer spaces





Packed



# **9 Appearance Inspection**

#### 9.1 General rules for inspection

- 9.1.1 Anti-static wearables (anti-static wristbands, gloves) must be worn during the inspection.
- 9.1.2 Do not use bare hands to touch the position of the device, golden fingers, and the surface of the screen to prevent the sweat from human hands from causing oxidation and affecting the appearance.
- 9.1.3 It is forbidden to stack products out of specification and handle them with care to avoid damage to components.
- 9.1.4 The repaired products need to be inspected to prevent rosin and tin slag from exceeding the specifications.
- 9.1.5 When technical documents and process documents have specific requirements for products, the technical documents and process documents shall be the main requirements.

#### 9.2 Inspection conditions

9.2.1 The conditions of display function check

Angle: ±5°;

Inspection method: visual inspection. The inspection object is 30-40cm away from the light source, and the eye is 30-40cm away from the inspection object;

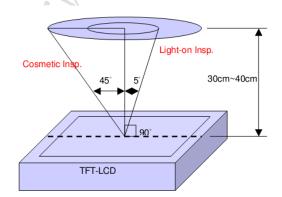
Illumination: 300-500Lux; Inspection time: 5-10S.

9.2.2 Visual inspection conditions

Angle: ±45°;

Inspection method: visual inspection. The inspection object is 30-40cm away from the light source, and the eye is 30-40cm away from the inspection object;

Illumination: 800-1500Lux; Inspection time: 5-10S.



9.3 Inspection standards

Туре	Test Items	Judgement Standard		
Display state	Dead pixels	No dead pixels	Category	
	mura	From different angles, the brightness is required to be uniform.  Under the 64-level grayscale or pure black interface, there should be no uneven display brightness within the viewing angle range of 45° through 6% ND FILTER.  Y series (TV film) LCD screen does not have specific requirements, and the picture inspection does not affect the display as qualified.  Black and white mottled	Slight defect	
	Light leakage	Under the 64-level grayscale or pure black interface, there should be no obvious light leakage within the viewing angle range of 45° by visual inspection or through 6% ND FILTER.  Y series (TV LCD screen) series can be without obvious visual defects.	Slight defect	
	Linear foreign bodies	<ol> <li>1. W≤0.05, L≤2mm, negligible;</li> <li>2. 0.05mm &lt; W≤0.1mm, L≤2mm, N≤3;</li> <li>3. W&gt;0.1mm, L&gt;2mm, not allowed.</li> </ol>	Slight defect	
Screen surface	Within the effective area	Spotted:  1. D≤0.2mm and it is not a piece, it is not counted;  2. 0.2mm <d≤0.5mm, 3.="" d="" n≤3;="">0.5mm, L&gt;0.5mm, W&gt;0.5mm are not allowed;  (The spotted foreign objects shall not exceed the point-line gauge D=0.5, and the black dot coverage shall be checked, and the spotted foreign objects shall be judged within the range of D=0.5)</d≤0.5mm,>		

	Tronceciental, e	reditable, Successful Product S	pecification
	Foreign objects Scratch Air bubbles	Linear:  1. W≤0.05, L≤2mm, ignored;  2. 0.05 <w≤0.1mm, 3.="" l≤2mm,="" n≤3;="" w="">0.1mm, L&gt;2mm, not allowed.</w≤0.1mm,>	
	Outside the effective area Foreign objects Scratches Air bubbles	Foreign objects are not checked, and bubbles are not allowed to D>1mm; Non-inductive scratches of no more than 0.1×8mm are allowed.	Slight defect
	Crack	Not allowed.	Slight defect
	Notch	<ol> <li>Does not affect the appearance from the front;</li> <li>Does not affect the relevant alignment;</li> <li>X≤1mm, Y≤1mm, N≤2.</li> </ol>	Slight defect
	Glass side Foreign objects	1. The foreign body on the side is not controlled; 2. The paint pen marks on the side are not controlled;	Slight defect
	Dirty	3. Side oily note printing is not allowed.	
FPC	Cracks Goldfinger crease	Not allowed.	Heavy deficit
	Crease	Slight creases are not controlled; The crease is whitish and has lines, which is not allowed.	Heavy deficit
	Top wound, stab wound	No damage to the line, D≤0.2mm;  Damage to the line is not allowed.	Heavy deficit
	Scratch	Slight scratches on the surface are not controlled;  Damage to the line is not allowed.	Heavy deficit
	Goldfinger scratch	W≤0.05mm, no control; W>0.05mm, not allowed; Test probe tip marks are not controlled.	Heavy deficit
	Component	Under-soldering, over-soldering and false soldering are not allowed.	Heavy deficit

### 10 Precautions for Use of LCD Modules

- 10.1 Handling Precautions
- 10.1.1 The display panel is made of glass. Do not subject it to a mechanical shock by dropping it from a high place, etc.
- 10.1.2 If the display panel is damaged and the liquid crystal substance inside it leaks out, be sure not to get any in your mouth, if the substance comes into contact with your skin or clothes, promptly wash it off using soap and water.
- 10.1.3 Do not apply excessive force to the display surface or the adjoining areas since this may cause the color tone to vary.
- 10.1.4 The polarizer covering the display surface of the LCD module is soft and easily scratched. Handle this polarizer carefully.
- 10.1.5 If the display surface is contaminated, breathe on the surface and gently wipe it with a soft dry cloth. If still not completely clear, Can only use LCD dedicated cleaner, the following organic solvent can not be used:
  - Isopropyl alcohol
  - Ethyl alcohol
  - Ketone
  - Aromatic solvents
  - 10.1.6 Do not attempt to disassemble the LCD Module.
  - 10.1.7 If the logic circuit power is off, do not apply the input signals.
  - 10.1.8 To prevent destruction of the elements by static electricity, be careful to maintain an
  - 10.1.9 optimum work environment.
    - 10.1.9.1 Be sure to ground the body when handling the LCD Modules.
    - 10.1.9.2 Tools required for assembly, such as soldering irons, must be properly ground.
- 10.1.9.3 To reduce the amount of static electricity generated, do not conduct assembly and other work under dry conditions.
- 10.1.9.4 The LCD Module is coated with a film to protect the display surface. Be care when peeling off this protective film since static electricity may be generated.
- 10.2 Storage precautions
- 10.2.1 When storing the LCD modules, avoid exposure to direct sunlight or to the light of fluorescent lamps.
- 10.2.2 The LCD modules should be stored under the storage temperature range. If the LCD modules will be stored for a long time, the recommend condition is:
- Temperature: 0°C ~ 40°C Relatively humidity: ≤80%.
- 10.2.3 The LCD modules should be stored in the room without acid, alkali and harmful gas. 10.3 Transportation Precautions
- 10.3.1 The LCD modules should be no falling and violent shocking during transportation, and also should avoid excessive press, water, damp and sunshine.

DWIN Technology 19 www.dwin-global.com

### 11 LCD Introduction

### 11.1 Process capacity

DWIN adopts original class A glass and the entire production is in the park from cleaning, cutting, bonding, and laminating of large glass to backlight assembly, quality inspection, and aging.

There are 12,000 square meters of clean workshop, with a monthly production capacity of about 2.5 million pieces. Each piece of LCD produced in the factory is for 30 days of aging.





#### 11.2 ODM service

Based on LCD products of 1.5~21.5 inches, DWIN provides the following customization services.

1. LCD HDMI interface customization.



2. Special screen customization such as high brightness, ultra-wide temperature and strong electromagnetic protection.







High luminance (up to 1200nit)

Ultra-wide temperature (-40~85°C)

Strong electromagnetic protection

3. Lamination customization service of LCD + TP.





LCM+CTP

4. Customization service of DWIN self-developed T5L ASIC+ LCD + TP.



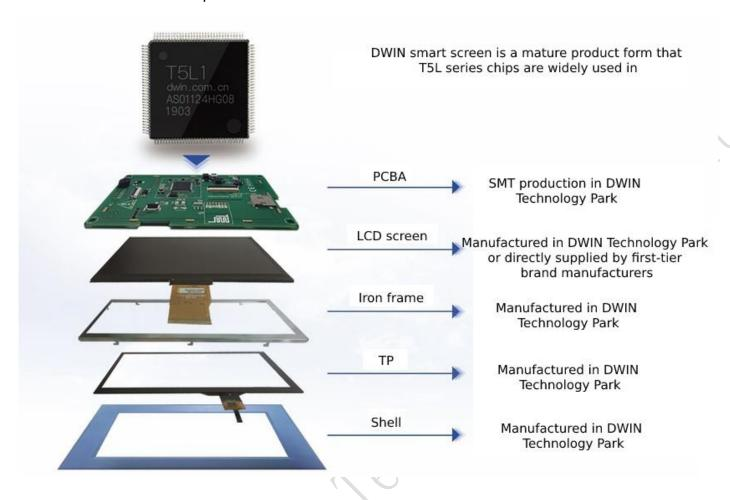








5. Smart screen finished product customization.



Please contact our sales staff for other customization needs.

### **Record of Revision**

Rev	Date	Description	Editor
00	2021-06-16	First Release	Ouyang Kaixing
01	2023-03-01	Update Storage Temperature and Add Product Picture	Chen Xian
02	2023-03-13	Add Driver IC	Chen Xian

Please contact us if you have any questions about the use of this document or our products, or if you would like to know the latest information about our products:

Customer service tel: +86 400 018 9008

Customer service email: dwinhmi@dwin.com.cn

DWIN developer forum: https://forums.dwin-global.com/index.php/forums/

Thank you all for continuous support of DWIN, and your approval is the driving force of our progress!