

# LI10600T070HC7098

7.0 inch, 1024\*600 pixels resolution, RGB interface, IPS-TFT-LCD



Disclaimer: The product design is subject to alternation and improvement without prior notice.

# **Table of Contents**

1 General Feature
2 Mechanical Drawing4
3 Input/Output Terminals
4 Electrical Characteristics
5 Timing Characteristics
6 Optical Characteristics
7 Environmental Reliability Test
8 Packing Capacity & Dimension
9 Appearance Inspection
10 Precautions for Use of LCD Modules
11 LCD Introduction

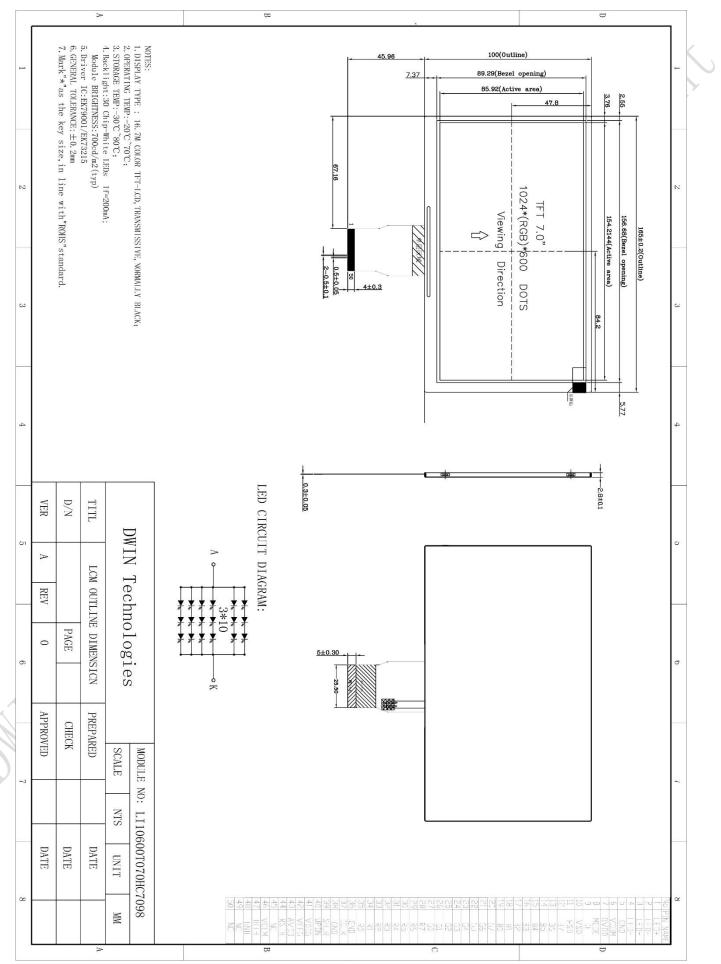
### **1** General Feature

	Feature	Description	Unit
	Size	7.0	inch
	Resolution	1024(H)*600(V)	pixels
Display Spec.	Pixel Configuration	RGB Vertical stripe	Dr.
	Pixel Pitch	0.151(W)*0.143(H)	mm
	Viewing Direction	ALL	-
	Outside Dimension	165.0(W)*100.0(H)*2.8(D)	mm
	Active Area	154.2144(W)*85.92(H)	mm
Mechanical	Luminance	700	cd/m²
Characteristics	LED Numbers	30 LEDS	-
	Pin Order	From left to right 50PIN_0.5mm	-
	Weight	90	g
	Interface	RGB interface	-
Electrical	Color Depth	16.7M	colors
Characteristics	Driver Condition	3.3(Type)	V
	Driver IC	EK79001/EK73215	-
Temperature	Operating Temp.	-20~70	°C
Range	Storage Temp.	-30~80	°C

Note: Requirements on Environmental Protection: RoHS

You can use dynamic screen saver wallpapers to avoid afterimages caused by fixed paper display for a long time

## 2 Mechanical Drawing



# 3 Input/Output Terminals

Pin NO.	Symbol	Function	Remark
1,2	VLED+	Power for LED backlight (Anode)	X
3,4	VLED-	Power for LED backlight (Cathode)	
5	GND	Power ground	
6	VCOM	Common Voltage	
7	DVDD	Digital Power	
8	MODE	DE/SYNC mode select. Normally pull high	
0	MODE	H: DE mode. L: HSD/VSD mode	
9	DE	Data Enable signal.	
10	VSD	Vertical sync input. Negative polarity	
11	HSD	Horizontal sync input. Negative polarity	
12-19	B7-B0	Blue Data	
20-27	G7-G0	Green Data	
28-35	R7-R0	Red Data	
36	GND	Ground	
37	DCLK	Clock signal	
38	GND	Display on/off	
39	SHLR	Left or Right Display Control	
40	UPDN	Up / Down Display Control	
41	VDDG	Positive Power for TFT	
42	VEEG	Negative Power for TFT	
43	AVDD	Analog Power	
× ``		Global reset pin. Active low to enter reset state.	
44	RSTB	Suggest to connecting with an RC reset circuit for stability.	
		Normally pull high. (R=10KΩ,C=1μF)	
45	NC	Not connect	
46	VCOM	Common Voltage	
		Dithering setting DITH="H" 6bit resolution (last 2 bit of input data truncated)	
47	DITH		
48	GND	DITH= "L" 8bit resolution(default setting)	
		Power ground	
49	NC	Not connect	
50	NC	Not connect	

# **4 Electrical Characteristics**

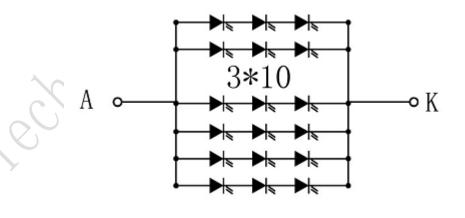
### 4.1 Driving TFT LCD Panel

Item	Symbol	Min.	Тур.	Max.	Unit	Remark
Digital Power Voltage	VDD	3.0	3.3	3.6	V	
Analog Power	AVDD	8.9	9.0	9.1	V	
Positive Power for TFT	VDDG	17.0	18.0	18.0	× V	
Negative Power for TFT	VEEG	-6.5	-6.0	-5.5	V	
Common Voltage	VCOM	3.0	3.15	3.3	V	

#### 4.2 LED Backlight Specification

Item	Symbol	Min.	Тур.	Max.	Unit	Remark
Voltage for LED Backlight	VL	8.8	9.0	9.2	V	
Current for LED Backlight	IL	- \	200	-	mA	
Luminance	Lv	Ś	700	-	cd/m <sup>2</sup>	lf=200mA

Note: 30 LEDs (3 LEDs Serial, 10 ways Parallel)

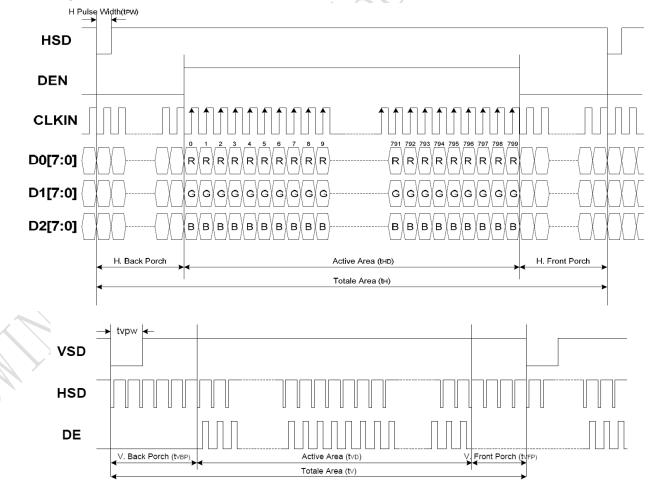


# **5** Timing Characteristics

### 5.1 Parallel RGB Input Timing Table

ltom	Symbol	Value				Domorik
ltem	Symbol	Min.	Min. Typ. Max.		Unit	Remark
DCLK frequency	Fclk	29	33	38	MHz	
Hsync period time	Th	1324	1344	1364	DCLK	
Hsync display period	d Thdisp	-	1024	-	DCLK	Qr.
Hsync back porch	Thbp	-	140	- <	DCLK	
Hsync front porch	Thfp	140	160	180	DCLK	
Vsync period time	Tv	625	635	645	Н	
Vsync display period	d Tvdisp	-	600	~ ~ ~ ~	Н	
Vsync back porch	Tvbp	-	20	0-	Н	
Vsync front porch	Tvfp	2	12	22	Н	

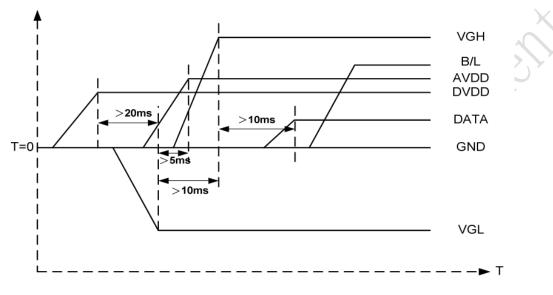
### 5.2 Data Input Format



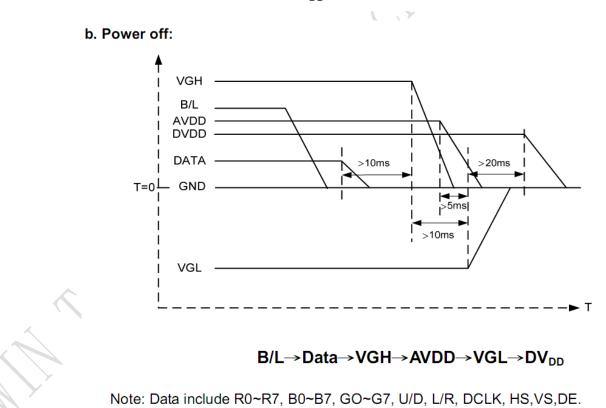


#### 5.3 Power On/Off Sequence

#### a. Power on:



 $DV_{DD} \rightarrow VGL \rightarrow AVDD \rightarrow VGH \rightarrow Data \rightarrow B/L$ 



# **6 Optical Characteristics**

ltem	Symbol	Condition	Min.	Тур.	Max.	Unit	Remark
	Тор			85	-		
	Bottom	CR≧10		85	-	Dec	Note 2
Viewing Angle	Left	GR ≦ 10		85	-	Deg.	Note 2
	Right			85	-	$\mathcal{S}_{\mathcal{F}}$	
Contrast Ratio	CR	θ=0°	600	800	-		
	Wx		0.2182	0.2682	0.3182		
	Wy		0.2662	0.3162	0.3662		
	Rx		0.4608	0.5108	0.5608		
Color Chromaticity	Ry		0.2765	0.3265	0.3765		Nete 4
(CIE1931)	Gx	S	0.265	0.315	0.365		Note 1
	Gy 💍		0.5758	0.6258	0.6758		
	Вх	0	0.0947	0.1447	0.1947		
	Ву		0.0272	0.0772	0.1272		
Color Temperature	Тс	-	-	9200	-	К	Note 3

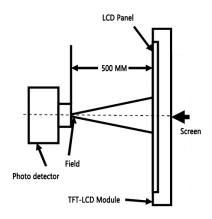
### Test conditions:

IF= 200 mA, and the ambient temperature is  $25\,^\circ\!\mathrm{C}$ .

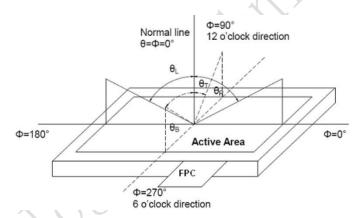


Note 1: Definition of optical measurement system.

The optical characteristics should be measured in dark room. After 5 minutes operation, the optical properties are measured at the center point of LCD.



Note 2: Definition of viewing angle range and measurement system. The viewing angle is measured at the center point of the LCD by BM-7A.

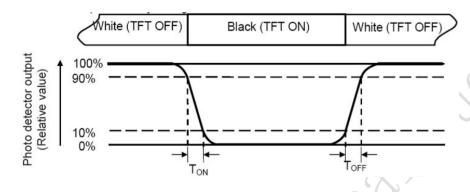


Note 3: Definition of color temperature.

When the radiation of the light source is exactly the same in the visible region and the absolute blackbody, the temperature of the blackbody is called the color temperature of the light source. Color temperature is an index to measure the degree of light source color (cold color, warm color). Warm color < 3300K, intermediate color 3300 ~ 5000K, cold color > 5000K.

#### Note 4: Definition of response time.

The response time is defined as the LCD optical switching time interval between "White" state and "Black" state. Time ON (TON) is the time between photo detector output intensity changed from 90% to 10%. And time off (TOFF) is the time between photo detector output intensity changed from 10% to 90%.



Note 5: Definition of color chromaticity (CIE1931). Color coordinates measured at center point of LCD.

Note 6: Definition of luminance.

Measure the luminance of white state at center point.

# 7 Environmental Reliability Test

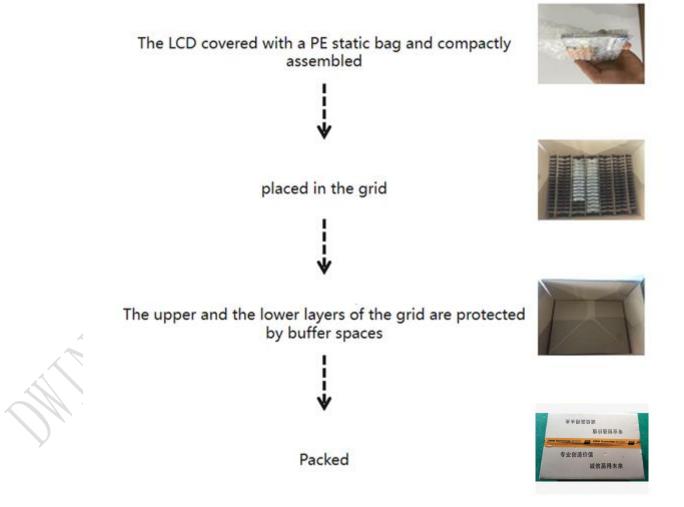
NO	Test Item	Condition	Remarks
1	High Temperature Operation	Ta=+70℃,240hours	IEC60068-2-1:2007 GB2423.2-2008
2	Low Temperature Operation	Ta=-20℃,240hours	IEC60068-2-1:2007 GB2423.1-2008
3	High Temperature Storage	Ta=+80℃,240hours	IEC60068-2-1:2007 GB2423.2-2008
4	Low Temperature Storage	Ta=-30℃,240hours	IEC60068-2-1:2007 GB2423.1-2008
5	Storage at High Temperature and Humidity	Ta=+60℃,90% RH max,240hours	IEC60068-2-78 :2001 GB/T2423.3-2006
6	Thermal Shock (non-operation)	-30°C /30min +80°C/30min, Change time:5min,20cycles	Start with cold temperature, End with high temperature, IEC60068-2-14:1984, GB 2423.22-2002
7	ESD(non-operation)	C=150pF,R=330 Ω ,5point/panel Air:±15Kv, 5times; Contact:±8Kv,5times (Environment:15℃~35℃, 30%~60%.86Kpa~106Kpa)	IEC61000-4-2:2001 GB/T 17626.2-2006
8	Vibration Test	Frequency range:10~55Hz Stroke:1.5mm Sweep:10Hz~55Hz~10Hz 2 hours for each direction of X.Y.Z. (6 hours for total)	IEC60068-2-6:1982 GB/T 2423.10-1995
9	Mechanical Shock (Non OP)	Half Sine Wave 100G 6ms, ±X, ±Y, ±Z 3times for each direction	IEC60068-2-27:1987 GB/T 2423.5-1995
10	Package Drop Test	Height: 60cm,1corner,3 edges,6 surfaces	IEC60068-2-32:1990 GB/T 2423.8-1995

### 8 Packing Capacity & Dimension

Dimension			
Dimension(mm)	165.0(W)*100.0(H)*2.8(D)		
Net Weight	-		,
Packing Capacity			
Size	LCD Size and Resolution	Layer	Quantity(Pcs)
250mm(L)x200mm(W)x80mm (H)	7.0 inch 1024*600	1	1
435mm(L)x430mm(W)x290mm(H)	7.0 inch 1024*600	1	80

Packing instruction:

The LCD is placed in the grid, covered with a PE static bag and compactly assembled, the upper and the lower layers of the grid are protected by buffer spaces.



### 9 Appearance Inspection

9.1 General rules for inspection

9.1.1 Anti-static wearables (anti-static wristbands, gloves) must be worn during the inspection.

9.1.2 Do not use bare hands to touch the position of the device, golden fingers, and the surface of the screen to prevent the sweat from human hands from causing oxidation and affecting the appearance.

9.1.3 It is forbidden to stack products out of specification and handle them with care to avoid damage to components.

9.1.4 The repaired products need to be inspected to prevent rosin and tin slag from exceeding the specifications.

9.1.5 When technical documents and process documents have specific requirements for products, the technical documents and process documents shall be the main requirements.

#### 9.2 Inspection conditions

9.2.1 The conditions of display function check Angle:  $\pm 5^{\circ}$ ;

Inspection method: visual inspection. The inspection object is 30-40cm away from the light source, and the eye is 30-40cm away from the inspection object;

Illumination: 300-500Lux;

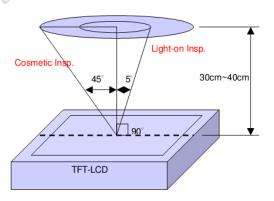
Inspection time: 5-10S.

9.2.2 Visual inspection conditions

Angle: ±45°;

Inspection method: visual inspection. The inspection object is 30-40cm away from the light source, and the eye is 30-40cm away from the inspection object;

Illumination: 800-1500Lux; Inspection time: 5-10S.




9.3 Inspection standards

#### Defect **Test Items** Туре **Judgement Standard** Category Dead pixels No dead pixels From different angles, the brightness is required to be uniform. Under the 64-level grayscale or pure black interface, there should be no uneven display brightness within the viewing angle range of 45° through 6% ND FILTER. Y series (TV film) LCD screen does not have specific requirements, and the picture inspection does not affect the display as qualified. Slight mura defect Display state Black and white Uneven brightness mottled Under the 64-level grayscale or pure black interface, there should be no Light obvious light leakage within the viewing angle range of 45° by visual Slight leakage inspection or through 6% ND FILTER. defect Y series (TV LCD screen) series can be without obvious visual defects. Linear 1. W≤0.05, L≤2mm, negligible; Slight foreign 2. 0.05mm < W≤0.1mm, L≤2mm, N≤3; defect bodies 3. W>0.1mm, L>2mm, not allowed. Spotted: 1. D $\leq$ 0.2mm and it is not a piece, it is not counted; Within the 2. 0.2mm<D≤0.5mm, N≤3; Screen Slight effective 3. D>0.5mm, L>0.5mm, W>0.5mm are not allowed; surface defect area (The spotted foreign objects shall not exceed the point-line gauge D=0.5, and the black dot coverage shall be checked, and the spotted foreign objects shall be judged within the range of D=0.5) Foreign Linear: objects 1. W≤0.05, L≤2mm, ignored; Scratch 2. 0.05 < W≤0.1mm, L≤2mm, N≤3; 3. W>0.1mm, L>2mm, not allowed. Air bubbles Outside the effective area Foreign objects are not checked, and bubbles are not allowed to Slight Foreign D>1mm: defect objects Non-inductive scratches of no more than $0.1 \times 8$ mm are allowed. Scratches Air bubbles



	Crack	Not allowed.	Slight defect
	Notch	1. Does not affect the appearance from the front; 2. Does not affect the relevant alignment; 3. X $\leq$ 1mm, Y $\leq$ 1mm, N $\leq$ 2.	Slight defect
	Glass side Foreign objects Dirty	<ol> <li>The foreign body on the side is not controlled;</li> <li>The paint pen marks on the side are not controlled;</li> <li>Side oily note printing is not allowed.</li> </ol>	Slight defect
FPC	Cracks Goldfinger crease	Not allowed.	Heavy deficit
	Crease	Slight creases are not controlled; The crease is whitish and has lines, which is not allowed.	Heavy deficit
	Top wound, stab wound	No damage to the line, D≤0.2mm; Damage to the line is not allowed.	Heavy deficit
	Scratch	Slight scratches on the surface are not controlled; Damage to the line is not allowed.	Heavy deficit
	Goldfinger scratch	W≪0.05mm, no control; W>0.05mm, not allowed; Test probe tip marks are not controlled.	Heavy deficit



Component	Under-soldering, over-soldering and false soldering are not allowed.	Heavy deficit

ں ر ۲

### 10 Precautions for Use of LCD Modules

#### **10.1 Handling Precautions**

10.1.1 The display panel is made of glass. Do not subject it to a mechanical shock by dropping it from a high place, etc.

10.1.2 If the display panel is damaged and the liquid crystal substance inside it leaks out, be sure not to get any in your mouth, if the substance comes into contact with your skin or clothes, promptly wash it off using soap and water.

10.1.3 Do not apply excessive force to the display surface or the adjoining areas since this may cause the color tone to vary.

10.1.4 The polarizer covering the display surface of the LCD module is soft and easily scratched. Handle this polarizer carefully.

10.1.5 If the display surface is contaminated, breathe on the surface and gently wipe it with a soft dry cloth. If still not completely clear, Can only use LCD dedicated cleaner, the following organic solvent can not be used:

- Isopropyl alcohol

- Ethyl alcohol
- Ketone

Aromatic solvents

10.1.6 Do not attempt to disassemble the LCD Module.

10.1.7 If the logic circuit power is off, do not apply the input signals.

10.1.8 To prevent destruction of the elements by static electricity, be careful to maintain an 10.1.9 optimum work environment.

10.1.9.1 Be sure to ground the body when handling the LCD Modules.

10.1.9.2 Tools required for assembly, such as soldering irons, must be properly ground.

10.1.9.3 To reduce the amount of static electricity generated, do not conduct assembly and other work under dry conditions.

10.1.9.4 The LCD Module is coated with a film to protect the display surface. Be care when peeling off this protective film since static electricity may be generated.

10.2 Storage precautions

10.2.1 When storing the LCD modules, avoid exposure to direct sunlight or to the light of fluorescent lamps.

10.2.2 The LCD modules should be stored under the storage temperature range. If the LCD modules will be stored for a long time, the recommend condition is:

Temperature:  $0^{\circ}$ C ~  $40^{\circ}$ C Relatively humidity:  $\leq 80^{\circ}$ .

10.2.3 The LCD modules should be stored in the room without acid, alkali and harmful gas. 10.3 Transportation Precautions

10.3.1 The LCD modules should be no falling and violent shocking during transportation, and also should avoid excessive press, water, damp and sunshine.

## **11 LCD Introduction**

### 11.1 Process capacity

DWIN adopts original class A glass and the entire production is in the park from cleaning, cutting, bonding, and laminating of large glass to backlight assembly, quality inspection, and aging. There are 12,000 square meters of clean workshop, with a monthly production capacity of about 2.5 million pieces. Each piece of LCD produced in the factory is for 30 days of aging.





### 11.2 ODM service

Based on LCD products of 1.5~21.5 inches, DWIN provides the following customization services.

1、LCD HDMI interface customization.



HDMI interface

2, Special screen customization such as high brightness, ultra-wide temperature and strong electromagnetic protection.



High brightness (up to 1200nit)



Ultra-wide temperature (-40~85℃)



Strong electromagnetic protection

3、Lamination customization service of LCD + TP.





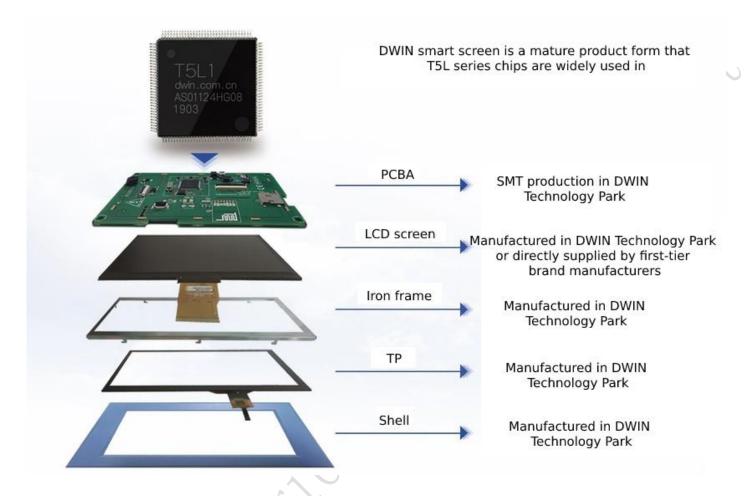
.....

LCM+CTP

4、Customization service of DWIN self-developed T5L ASIC+ LCD + TP.



#### 5. Smart screen finished product customization.



Please contact our sales staff for other customization needs.

### **Record of Revision**

Rev	Date	Description	Editor
00	2019-11-11	First Release	Gong Guiying
01	2020-04-02	Update Mechanical Drawing	Gong Guiying
02	2022-12-15	Add Product Picture	Chen Xian

Please contact us if you have any questions about the use of this document or our products, or if you would like to know the latest information about our products:

Customer service tel: +86 400 018 9008

Customer service email: dwinhmi@dwin.com.cn

DWIN developer forum: https://forums.dwin-global.com/index.php/forums/

Thank you all for continuous support of DWIN, and your approval is the driving force of our progress!