DMG10600C101_15WTR


Features:

- Based on T5L2, running DGUS II system, commercial grade.
- 10.1-inch, 1024*600 pixels resolution, 16.7M colors, IPS-TFT-LCD, wide viewing angle.
- Resistive touch screen.
- With enclosure.



1. Hardware and interface

1.1 Hardware interface





Hardware interface



1.2 Hardware and interface description

No.	Name	Description
1	T5L2 ASIC	Developed by DWIN. Mass production in 2019,1MBytes Nor Flash on the chip, 512KBytes used to store the user database. Rewrite cycle: over 100,000 times
2	LCM interface	FPC50_0.5mm, RGB interface
3	RTP interface	4Pin_1.0mm interface
4	User interface	8Pin_3.81mm socket for power supply and serial communication. Download rate(typical value): 12KByte/s
5	Flash	16MBytes NOR Flash, for fonts, pictures and audio files. Rewrite cycle: over 100,000 times
6	Expand Flash	Expandable to 56Mbytes NOR Flash or 40Mbytes NOR Flash+512Mbytes NAND Flash. When expanding Flash, components such as decoders and capacitors need to be soldered. Please consult the corresponding salesperson for relevant customization (Located inside the shielding cover)
7	Buzzer	3V passive buzzer. Power: <1W
8	RTC	Button cell for power supply. Accuracy: ±20ppm @25℃
9	SD card interface	FAT32. Download files by SD interface can be displayed in statistics.
10	Reserved module interface	Wi-Fi module: connect to the cloud platform to update remotely USB module: download files by USB flash disk
11	PGT05 interface	When product crashes by accident, you can use PGT05 to update DGUS kernel and make the product return to normal



2. Specification parameters

2.1 Display parameters

LCD Type	IPS, TFT LCD			
Viewing Angle	Wide viewing angle, 85°/85°/85° (L/R/U/D)			
Resolution	1024×600 pixels (0°/90°/180°/270°)			
Color	24-bit 8R8G8B			
Active Area (A.A.)	223.2mm (W)×125.8mm (H)			
View Area (V.A.)	-			
Backlight Mode	LED			
Backlight Service Life	>20000 hours (Time of the brightness decaying to 50% on the condition of continuous working with the maximum brightness)			
Brightness	250nit			
Brightness Control	0~100 grade (When the brightness is adjusted to 1%~30% of the maximum brightness, flickering may occur and is not recommended to use in this range)			
Note:You can use dynamic screen saver wallpapers to avoid afterimages caused by fixed page display for a long time.				

2.2 Touch parameters

Туре	RTP (Resistive touch panel)
Structure	ITO film + ITO glass
Touch Mode	Single touch, support continuous sliding touch
Surface Hardness	3H
Light Transmittance	Over 80%
Life	Over 1,000,000 times touch



2.3 Serial interface parameters

Mode	UART2: RS232 UART4: RS485 (Only ava	ailable after OS	configuration)					
	Test Condition	Min	Тур	Max	Unit			
UART2	Output 1	-	-5.0	-3.0	V			
Voltage Level	Output 0	3.0	5.0	-	V			
	Input 1	-15.0	-5.0	-	V			
	Input 0	-	5.0	15.0	V			
UART2 Baud Rate	3150~3225600bps, typica	al value of 1152	200bps					
	Test Condition	Min	Тур	Max	Unit			
UATR4	Output 1	2.5	5.0	-	V			
Voltage Level	Output 0	-	-5.0	-2.5	V			
	Input 1	0	2.5	-	V			
	Input 0	- \(\)	-2.5	-0.2	V			
UART4 Baud Rate	3150~921600bps, typical	3150~921600bps, typical value of 115200bps						
Data Format	UART2: N81 UART4: N81/E81/O81/N82 , 4 modes (OS configuration)							
Interface table	8Pin_3.81mm Socket							



2.4 Electrical specifications

Rated Power	<5W	<5W				
Operating Voltage	6~36V, typical value of 12V					
	350mA	VCC=12V, max backlight				
Operating Current	120mA	VCC=12V, backlight off				
Recommended power supply: 12V 1A DC						

2.5 Operating environment

Operating Temperature	-20℃~70℃ (12V @ 60% RH)
Storage Temperature	-30℃~80℃
Conformal Coating	None
Operating Humidity	10%~90%RH, typical value of 60% RH

3. Reliability test

3.1 Electrostatic discharge test

Test temperature: 25°C. Test humidity: 50%RH.

Test process: Place the product flat on the test bench and perform air discharge on the display area of the serial port screen. During the experimental process, it was observed whether the screen is dead, black, white, splash, or reboot. According to the experiment results, the performance is in line with the criteria GB/T 17626.2 B level and above.

■ Test standard : □EN 61000-4-2:2009	□IEC 61000-4-2:2008	□GB/T 17626.2-2018
□Other:		

Table 1: Electrostatic Discharge Immunity (Air Discharge)

	Test Levels								
Test Points Locations	-2kV	+2kV	-4kV	+4kV	-8kV	+8kV	-15kV	+15kV	
Screen					A	A			
						0			

Table 2: Electrostatic Discharge Immunity (Direct Contact)

T	Test Levels							
Test Points Locations	-2kV	+2kV	-4kV	+4kV	-6kV	+6kV	-8kV	+8kV
1	1	1	1	01	/	/	\	_

Performance Criterion:

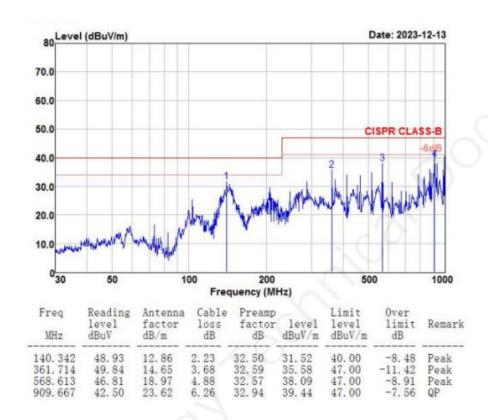
- A. Normal performance within limits specified by the manufacturer, requestor or purchaser;
- B. Temporary loss of function or degradation of performance which ceases after the disturbance ceases, and from which the equipment under test recovers its normal performance, without operator intervention;
- C. Temporary loss of function or degradation of performance, the correction of which requires operator intervention;
- D. Loss of function or degradation of performance which is not recoverable, due to damage to hardware or software, or loss of data.

DWIN Technology 7 www.dwin-global.com

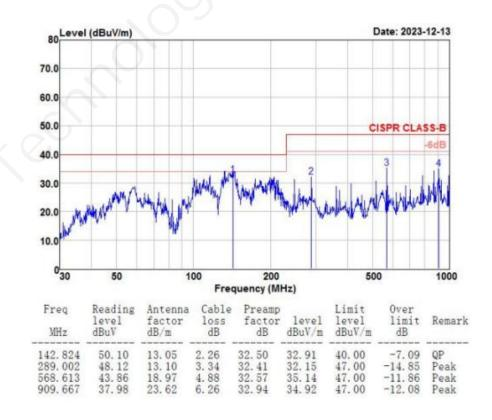
3.2 RE test

Test Item	Test Standard	Result
RE	Class B	Normal operation

HORIZONTAL



VERTICAL





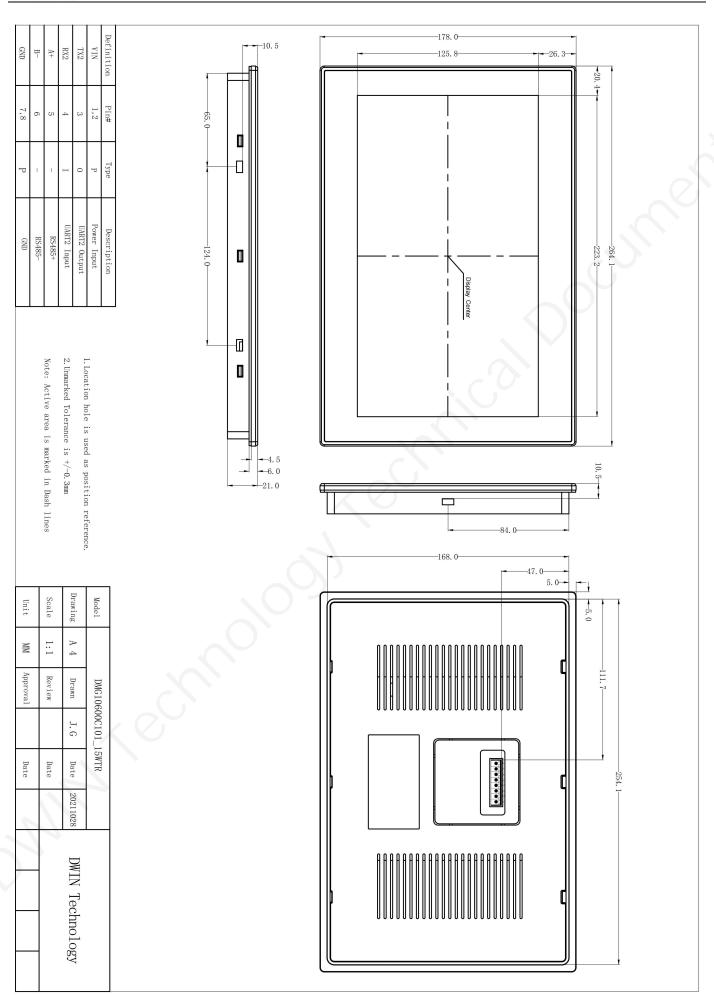
4. Packaging & dimensions

Form Factor	264.1mm (W)×178.0mm (H) ×21.0mm (T)
Net Weight	660g

Packaging Standards

Model	Dimensions	Layer	Quantity/Layer	Quantity(Pcs)	
Carton1:	220mm(L)×160mm(W)×47mm (H)	-	-		
Carton2:	250mm(L)×200mm(W)×80mm (H)	-	-	-	
Carton3:	320mm(L)×270mm(W)×80mm (H)	1	1	1	
Carton4:	450mm(L)×350mm(W)×300mm(H)	1	5	5	
Carton5:	600mm(L)×450mm(W)×300mm(H)	1	8	8	

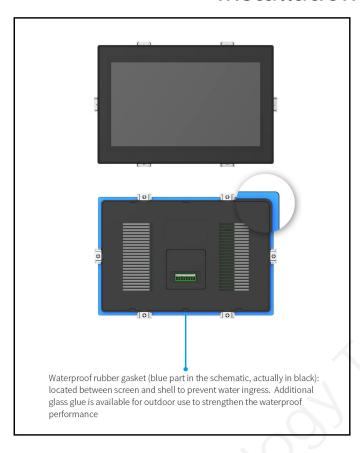
Disclaimer: The product design is subject to alternation and improvement without prior notice.



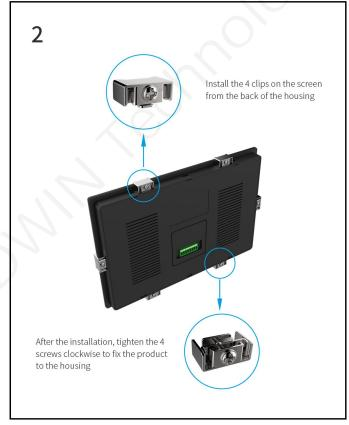
5. Installation diagram


DMG10600C101-15WTR

Installation Schematic









Schematic diagram of SD card update steps



Find the position of the buckle





Press the buckle with a slotted screwdriver or similar tool and disassemble it outward





Update using an SD card

5.Debugging tools

It is recommended for new users of DWIN smart LCMs to purchase official accessories. For more details, please refer to customer service center.



6.T5L series IC features

- (1) Mature and stable 8051 core which is the most widely used with the maximum operating frequency of T5L is up to 250MHz, 1T(single instruction cycle)high speed operation.
- (2) Separate GUI CPU Core running DGUS II System:
 - High-speed display memory, 2.4GB/S bandwidth.
 - 2D hardware acceleration, the decompression speed of JPEG is up to 200fps@1280*800 and the UI with animation and icons as its main feature is extremely cool and smooth.
 - Images and icons stored in JPEG format. Adopt Low-cost 16Mbytes SPI Flash.
 - Support CTP or RTP with adjustable sensitivity and maximum 400 Hz touch frequency.
 - 1-way 15bit 32Ksps PWM digital power amplifier driver loudspeaker, save power amplifier cost and achieve high signal-to-noise ratio and sound quality restoration.
 - 128Kbytes variable storage space for exchanging data with OS CPU Core and memory.
 - Support DGUS development and simulation on PC. Support background remote upgrade.
- (3) Separate CPU (OS CPU) core runs user 8051 code or DWIN OS system and user CPU is omitted in practical application:
 - Standard 8051 architecture and instruction set, 64Kbytes code space, 32Kbytes on-chip RAM.
 - 64 bit integer mathematical operation unit (MDU), including 64 bit MAC and 64 bit divider.
 - 28 IOs, 4-channel UARTs, 1-channel CAN, up to 8-channel 12-bit A/Ds and 2-channel 16-bit PWM of adjustable resolution.
 - Support IAP on-line simulation and debugging with unlimited number of breakpoints.
 - Upgrade code online through DGUS system.
- (4) 1Mbytes on-chip Flash with DWIN patent encryption technology ensure code and data security.
- (5) Operating temperature ranges from -40 $^{\circ}$ C to +85 $^{\circ}$ C(IC operating temperature customizable from -55 $^{\circ}$ C to 105 $^{\circ}$ C).

DWIN encourages users to design your own customized product based on T5L



7. Revision records

Rev	Revise Date	Content	Editor
00	2024-01-02	First Edition	Xu Ying

Please contact us if you have any questions about the use of this document or our products, or if you would like to know the latest information about our products:

• Customer service Tel: +86 400 018 9008

Customer service email: dwinhmi@dwin.com.cn

DWIN Developer Forum: https://forums.dwin-global.com/

Thank you all for continuous support of DWIN, and your approval is the driving force of our progress!